

Fabricated Fittings Product
PVC Schedule 40 & 80 DWV Fabricated Fittings



Wyes			
	Size	SCH 40 DWV Prod Code: 390	SCH 80 DWV Prod Code: 400
		Part Number MSRP	Part Number MSRP

COMBO WYE (Socket x Socket x Socket) (continued)

	24X16	3777-916 3168.00	3977-916 5971.33
	24X18	3777-918 3384.29	3977-918 6769.11
	24X20	3777-920 3438.24	3977-920 7184.66

Sanitary Tees

	Size	SCH 40 DWV Prod Code: 390	SCH 80 DWV Prod Code: 400
		Part Number MSRP	Part Number MSRP

SANITARY TEE (Socket x Socket x Socket)

	2	---	3990-020 193.09
	3	---	3990-030 197.38
	4	---	3990-040 199.27
	6	3790-060 178.92	3990-060 300.91
	6X4	3790-532 134.04	3990-532 237.84
	8	3790-080 327.83	3990-080 544.81
	8X2	3790-578 167.71	3990-578 298.01
	8X3	3790-580 221.61	3990-580 339.43
	8X4	3790-582 210.29	3990-582 361.89
	8X6	3790-585 251.92	3990-585 402.98
	10	3790-100 586.12	3990-100 1034.79
	10X2	3790-621 257.36	3990-621 401.15
	10X3	3790-623 261.72	3990-623 412.56
	10X4	3790-624 280.41	3990-624 448.65
	10X6	3790-626 360.88	3990-626 568.28
	10X8	3790-628 441.87	3990-628 731.98
	12	3790-120 839.29	3990-120 1277.49
	12X2	3790-661 431.86	3990-661 678.15

	Size	SCH 40 DWV Prod Code: 390	SCH 80 DWV Prod Code: 400
		Part Number MSRP	Part Number MSRP

SANITARY TEE (Socket x Socket x Socket) (continued)

	12X3	3790-663 436.79	3990-663 689.26
	12X4	3790-664 449.56	3990-664 717.84
	12X6	3790-666 490.17	3990-666 803.83
	12X8	3790-668 545.75	3990-668 954.79
	12X10	3790-670 687.45	3990-670 1106.14
	14	3790-140 1478.13	3990-140 1958.39
	14X2	3790-691 585.65	3990-691 1069.46
	14X3	3790-693 635.48	3990-693 1085.61
	14X4	3790-694 641.69	3990-694 1107.41
	14X6	3790-696 765.28	3990-696 1262.73
	14X8	3790-698 872.88	3990-698 1328.28
	14X10	3790-700 1048.49	3990-700 1510.06
	14X12	3790-702 1236.07	3990-702 1815.20
	16	3790-160 1901.65	3990-160 2336.91
	16X2	3790-751 852.23	3990-751 1320.58
	16X3	3790-753 860.58	3990-753 1373.81
	16X4	3790-754 879.94	3990-754 1416.93
	16X6	3790-756 935.36	3990-756 1499.22
	16X8	3790-758 1031.55	3990-758 1678.87
	16X10	3790-760 1165.66	3990-760 1855.29
16X12	3790-762 1251.51	3990-762 1994.52	
16X14	3790-764 1499.99	3990-764 2176.17	
18	3790-180 1947.51	3990-180 3777.64	
18X4	3790-784 1037.83	3990-784 1642.01	
18X6	3790-786 1113.07	3990-786 1741.66	
18X8	3790-788 1396.35	3990-788 1942.15	
18X10	3790-790 1588.86	3990-790 2096.08	




Fabricated Fittings Product
PVC Schedule 40 & 80 DWV Fabricated Fittings

Sanitary Tees

Size	SCH 40 DWV Prod Code: 390	SCH 80 DWV Prod Code: 400
	Part Number MSRP	Part Number MSRP


SANITARY TEE (Socket x Socket x Socket) (continued)

	18X12	3790-792 1632.18	3990-792 2729.81
	18X14	3790-794 1860.68	3990-794 2807.69
	18X16	3790-796 2008.71	3990-796 3440.89
	20	3790-200 2630.81	3990-200 6935.37
	20X4	3790-814 1098.66	3990-814 1841.02
	20X6	3790-816 1257.14	3990-816 2000.35
	20X8	3790-818 1356.05	3990-818 2541.22
	20X10	3790-820 1529.93	3990-820 2825.28
	20X12	3790-822 1713.05	3990-822 3340.38
	20X14	3790-824 2037.22	3990-824 3623.81
	20X16	3790-826 2348.93	3990-826 4712.05
	20X18	3790-828 2531.13	3990-828 6523.28
	24	3790-240 3442.12	3990-240 7442.62
	24X4	3790-904 1608.77	3990-904 2966.79
	24X6	3790-906 1786.09	3990-906 3110.55
	24X8	3790-908 2370.48	3990-908 3254.27
	24X10	3790-910 2563.02	3990-910 3897.92
	24X12	3790-912 2678.17	3990-912 4197.91
	24X14	3790-914 2732.22	3990-914 5060.63
	24X16	3790-916 3133.41	3990-916 5809.24
24X18	3790-918 3284.69	3990-918 6680.72	
24X20	3790-920 3403.33	3990-920 7056.34	


Adapters

Size	SCH 40 DWV Prod Code: 399	SCH 80 DWV Prod Code: 400
	Part Number MSRP	Part Number MSRP


IPS x SEWER ADAPTER (Socket x Spigot)

	4	3729-04013IXS 18.43	---
	6	3729-06013IXS 38.89	---
	8	3729-08013IXS 75.29	---
	10	3729-10013IXS 203.88	---
	12	3729-12013IXS 221.82	---

IPS x SEWER ADAPTER (Socket x Socket)

	4	3729-040IXS 31.69	---
	6	3729-060IXS 57.91	---
	8	3729-080IXS 93.04	---
	10	3729-100IXS 150.45	---
	12	3729-120IXS 222.67	---

IPS x SEWER ADAPTER (Spigot x Socket)

	4	3729-04031IXS 24.19	---
	6	3729-06031IXS 56.01	---
	8	3729-08031IXS 91.74	---
	10	3729-10031IXS 142.81	---
	12	3729-12031IXS 212.12	---

Caps

Size	SCH 40 DWV Prod Code: 390	SCH 80 DWV Prod Code: 400
	Part Number MSRP	Part Number MSRP

CAP (Socket)

	4	3747-040 39.77	3947-040 48.27
	6	3747-060 49.64	3947-060 122.03
	8	3747-080 86.26	3947-080 157.35
	10	3747-100 123.15	3947-100 240.46
	12	3747-120 155.52	3947-120 416.31
	14	3747-140 264.43	3947-140 472.15
	16	3747-160 338.51	3947-160 623.16