




Fabricated Fittings Product
PVC Schedule 40 & 80 DWV Fabricated Fittings

Couplings

Size	SCH 40 DWV Prod Code: 390	SCH 80 DWV Prod Code: 400
	Part Number MSRP	Part Number MSRP


REPAIR COUPLING (Gasket x Gasket)

	4	3728-040 74.39	3928-040 86.92
	6	3728-060 103.48	3928-060 122.48
	8	3728-080 162.89	3928-080 207.20
	10	3728-100 214.92	3928-100 289.93
	12	3728-120 269.62	3928-120 368.44
	14	3728-140 467.85	3928-140 815.83
	16	3728-160 689.31	3928-160 1223.99
	18	3728-180 901.13	3928-180 1591.09
	20	3728-200 1399.34	3928-200 1909.33
	24	3728-240 1897.84	3928-240 2575.38

Reducer Couplings


Size	SCH 40 DWV Prod Code: 390	SCH 80 DWV Prod Code: 400
	Part Number MSRP	Part Number MSRP

REDUCER COUPLING (Socket x Socket)

	6X2	3729-528 111.62	3929-528 193.54
	6X3	3729-530 109.87	3929-530 142.97
	6X4	3729-532 39.86	3929-532 94.06
	8X2	3729-578 187.76	3929-578 261.46
	8X3	3729-580 173.82	3929-580 228.52
	8X4	3729-582 98.81	3929-582 180.59
	8X6	3729-585 84.93	3929-585 166.19
	10X4	3729-624 222.98	3929-624 424.24
	10X6	3729-626 207.80	3929-626 338.51
	10X8	3729-628 145.44	3929-628 180.93
	12X4	3729-664 419.25	3929-664 609.56
	12X6	3729-666 317.89	3929-666 502.59
	12X8	3729-668 279.78	3929-668 436.14

Size	SCH 40 DWV Prod Code: 390	SCH 80 DWV Prod Code: 400
	Part Number MSRP	Part Number MSRP

REDUCER COUPLING (Socket x Socket) (continued)

	12X10	3729-670 211.72	3929-670 267.88
	14X4	3729-694 674.69	3929-694 824.79
	14X6	3729-696 653.18	3929-696 736.72
	14X8	3729-698 472.81	3929-698 724.65
	14X10	3729-700 399.33	3929-700 611.78
	14X12	3729-702 354.62	3929-702 391.09
	16X4	3729-754 722.13	3929-754 1211.98
	16X6	3729-756 665.15	3929-756 1136.24
	16X8	3729-758 605.25	3929-758 1073.13
	16X10	3729-760 540.55	3929-760 746.08
	16X12	3729-762 490.74	3929-762 685.86
	16X14	3729-764 425.60	3929-764 578.20
	18X6	3729-786 1202.07	3929-786 1751.71
	18X8	3729-788 1019.55	3929-788 1621.01
	18X10	3729-790 951.33	3929-790 1489.71
	18X12	3729-792 890.71	3929-792 1245.02
	18X14	3729-794 821.44	3929-794 1205.61
	18X16	3729-796 613.62	3929-796 1030.52
	20X6	3729-816 1505.63	3929-816 2463.22
	20X8	3729-818 1458.15	3929-818 2434.72
	20X10	3729-820 1278.36	3929-820 2416.62
	20X12	3729-822 1260.84	3929-822 2266.33
	20X14	3729-824 1245.27	3929-824 2248.31
	20X16	3729-826 1174.76	3929-826 1800.57
	20X18	3729-828 1037.83	3929-828 1241.63
	24X6	3729-906 3028.09	3929-906 4164.88
	24X8	3729-908 2941.34	3929-908 4130.14

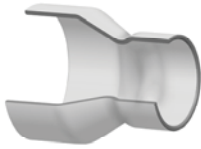
Fabricated Fittings Product
PVC Schedule 40 & 80 DWV Fabricated Fittings



Reducer Couplings


Size	SCH 40 DWV Prod Code: 390	SCH 80 DWV Prod Code: 400
	Part Number MSRP	Part Number MSRP

REDUCER COUPLING (Socket x Socket) (continued)

	24X10	3729-910 2431.93	3929-910 4116.02
	24X12	3729-912 2351.75	3929-912 4049.52
	24X14	3729-914 2229.98	3929-914 4035.96
	24X16	3729-916 2047.57	3929-916 3880.89
	24X18	3729-918 1813.08	3929-918 2958.89
	24X20	3729-920 1362.99	3929-920 2653.61


Size	SCH 40 DWV Prod Code: 390	SCH 80 DWV Prod Code: 400
	Part Number MSRP	Part Number MSRP

ECCENTRIC REDUCER COUPLING (Socket x Socket)

	3X2	3729-338E 35.40	3929-338E 49.32
	4X2	3729-420E ² 48.07	3929-420E ² 125.82
	4X3	3729-422E 44.43	3929-422E 64.24
	6X2	3729-528E ² 108.52	3929-528E ³ 163.80
	6X3	3729-530E ² 99.96	3929-530E ² 159.14
	6X4	3729-532E ¹ 49.98	3929-532E 121.38
	8X3	3729-580E ³ 206.17	3929-580E ³ 231.28
	8X4	3729-582E ² 102.95	3929-582E ² 209.93
	8X6	3729-585E 83.22	3929-585E 161.43
	10X4	3729-624E ² 235.40	3929-624E ³ 355.24
	10X6	3729-626E 216.44	3929-626E ² 301.51
	10X8	3729-628E 204.06	3929-628E 278.60
	12X4	3729-664E ³ 439.20	3929-664E ⁴ 543.24
	12X6	3729-666E ² 360.88	3929-666E ³ 447.08
	12X8	3729-668E ² 239.32	3929-668E ² 386.25
	12X10	3729-670E 207.49	3929-670E 246.89
	14X6	3729-696E ² 733.12	3929-696E ³ 884.93
14X8	3729-698E ² 600.55	3929-698E ² 791.62	

Size	SCH 40 DWV Prod Code: 390	SCH 80 DWV Prod Code: 400
	Part Number MSRP	Part Number MSRP

ECCENTRIC REDUCER COUPLING (Socket x Socket) (continued)

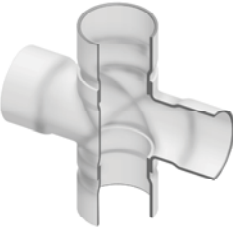
	14X10	3729-700E ¹ 545.17	3929-700E ¹ 573.12
	14X12	3729-702E 333.28	3929-702E 527.07
	16X6	3729-756E ⁴ 766.05	3929-756E ⁴ 1634.95
	16X8	3729-758E ³ 755.32	3929-758E ³ 1497.15
	16X10	3729-760E ³ 558.53	3929-760E ² 1089.13
	16X12	3729-762E 531.46	3929-762E ² 966.97
	16X14	3729-764E 472.24	3929-764E 748.98
	18X6	3729-786E ⁵ 1088.83	3929-786E ⁵ 2256.91
	18X8	3729-788E ⁴ 1072.71	3929-788E ⁴ 2160.46
	18X10	3729-790E ³ 995.91	3929-790E ³ 2018.89
	18X12	3729-792E ² 898.79	3929-792E ³ 1802.02
	18X14	3729-794E ² 794.66	3929-794E ² 1485.65
	18X16	3729-796E 641.03	3929-796E 1449.65

2=Two-Step Design, 3=Three-Step Design, 4=Four-Step Design, 5=Five-Step Design, 6=Six-Step Design

Crosses

Size	SCH 40 DWV Prod Code: 390	SCH 80 DWV Prod Code: 400
	Part Number MSRP	Part Number MSRP

CROSS (Socket x Socket x Socket x Socket)

	4	3720-040 270.48	---
	4X2	---	3920-420 135.53
	4X3	---	3920-422 149.14
	6	3720-060 157.60	3920-060 367.57
	6X2	3720-528 118.31	3920-528 190.44
	6X3	3720-530 140.09	3920-530 214.65
	6X4	3720-532 154.46	3920-532 265.02
	8	3720-080 318.31	3920-080 442.69
	8X2	3720-578 204.36	3920-578 240.29
	8X3	3720-580 221.09	3920-580 255.28